



Atlas Spinal Range

Great British Design and Quality -Designed and manufactured in the UK.





Introduction

The Atlas Spinal Range brings together the latest developments in materials, robotics and patient specific data capturing to ensure spinal braces with the best fit, function and comfort.

15 years of manufacturing at our facility have been distilled by the Blatchford team in Sheffield to result in a range of products that are perfectly matched to the patient's shape. Captured in x-rays, cast. measurements or by scanner the CAD CAM system can interpret each individual's information accurately to provide a truly bespoke and optimised orthosis.

Our experience has allowed us to develop a range of options that offer a rapid solution when needed and our technical team are happy to discuss the best option for your requirements.



Atlas Body

Choose Choose Atlas Atlas Body

Scoliosis

Symmetrical

idiopathic

scoliosis TLSO?

Atlas **CAD-CAM**

X-ray

interpretation

and CAD-CAM

correction?

Choose

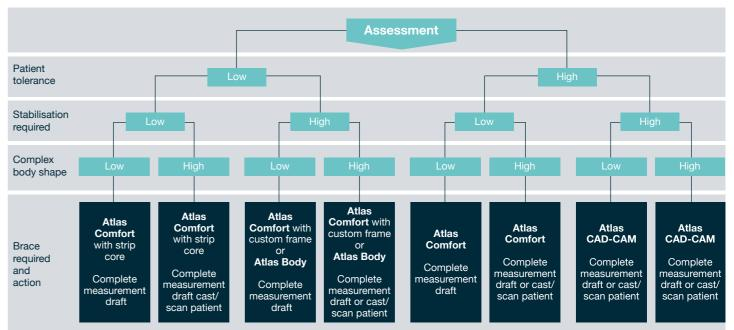


Spinal Brace Selection - The Range at a Glance

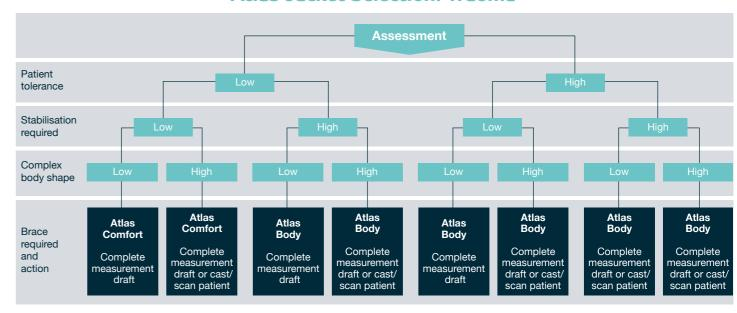
Customise your

own TLSO?

Atlas Jacket Selection: Neuromuscular



Atlas Jacket Selection: Trauma



Atlas Body

Description

The Atlas Body is a multi-functional TLSO system that is suitable for a wide variety of post-operative, fracture or spinal bracing.

It is available as a made to measure or made to cast in a choice of materials, colours and finishing features specific to the individual requirements.

Features

The following options are available on made to measure or made to cast/scan TLSOs only:

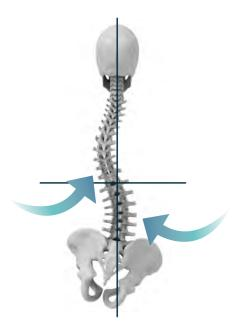
- Subortholon/copolymer/polyethlene
- Transfers
- Anterior, posterior or bi-valve opening
- Supplied to a fitting if required
- Custom strapping options
- Available in 0, 10 or 15 degrees lordosis
- Custom cut outs
- New Airtex lining available











Force Systems

The application of force systems with orthoses can either be designed utilising an x-ray or to measures. We are able to interpret your patients x-ray to enable force application to reduce curve progression. Using this system we can accurately place rectification areas or pads to your specification.

If x-rays are not available we are able to locate force application using measurements taken direct from the patient or cast.

Atlas CAD-CAM

Description

The Atlas CAD-CAM Custom TLSO brings together advances in CAD-CAM technology and the many years of hand rectification by our spinal team. The result enables collaboration between clinicians and the technical team on brace specification. Spinal rotation, alignment and force application can all be adjusted to achieve the most accurate treatment for complex curves and scoliosis.

Features

- CAD-CAM designed
- Orthoses made to cast/scan or measures
- · X-ray interpretation available
- Posterior opening
- Northfoam lined
- Subortholon/co-polymer material
- Laminations and cut-outs optional
- · White, flesh or transfer
- To a fitting if required
- New Airtex lining available









Atlas Comfort

Description

The Atlas Comfort brace is designed specifically for patients who have difficulty tolerating TLSOs but require firm support. The Atlas Comfort can be ordered to measurements or to a cast/scan with optional extras such as additional pads, windows, reinforcements and straps. Standard specifications include waist rectification and iliac crest build ups. The construction allows easy trimming in clinic and stiff reinforcements for support.

Features

- Available in 0, 10 and 15 degrees Lordosis
- 6mm Northfoam lining
- 3mm Co-polymer mid-layer in strips or custom frame
- 3mm foam cover
- Custom made to measures
- Custom made to cast/scan
- Additional pads available
- Windows available
- Various strapping available
- Posterior, anterior or bi-valve opening
- Different colours available white, lilac, green, red, blue, black, yellow
- To a fitting if required
- New Airtex lining available

Indications

- Idiopathic scoliosis
- Neuro-muscular scoliosis
- Useful for patients that cannot tolerate a rigid brace
- Flexible spinal deformities
- Post-operative support













Bi Valve with strips



Anterior opening with frame

Atlas Scoliosis

Description

The Atlas Scoliosis brace is designed specifically for idiopathic scoliosis and utilises a modular system to control progressive curves. It can be made to measurements or to a cast/scan with optional extras such as additional pads, windows. The Atlas Scoliosis has a symmetric shape with standard waist rectification and iliac crest build ups. The Atlas Scoliosis is made from Subortholene with excellent supportive qualities and available in flesh, white or with a transfer.

Features

- Available in 0, 10 and 15 degrees Lordosis
- 3mm or 4mm Subortholon (white or flesh)
- 6mm Northfoam lining
- Custom trim-line to draft
- Custom made to measures
- Custom made to cast or CAD/CAM
- Additional pads available
- Windows available
- Various strapping options & laminations
- Posterior opening
- Transfers available on white and flesh Subortholon
- New Airtex lining available

Indications

- Idiopathic scoliosis
- Neuro-muscular scoliosis
- Kyphosis









Transfer Options

Space





Stars



Sports

Football Blue



Football Red

Assorted




Music Time



Princess





Pixels

Special FX




Building Blocks





Camouflage Pink



Carbon Fibre



Denim Blue

Superheroes



Flying Hero Yellow



Superheroes Collection



Superheroines Women



Shield



Flames Blue




Swirl Multi



The Masked Hero



Spidey



Eyes Denim

Animals and Insects



Beautifly



Safari Orange





Unicorns



Dolphin Sea




Ladybird Flowers

Comfort Brace Colour Options



Strap Colour Pink Brace









Blue Brace

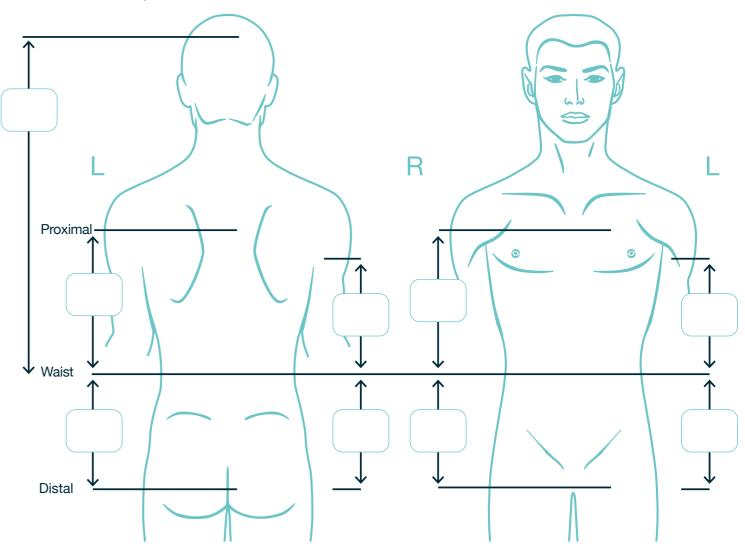
TLSO Measurements

2 sided form - please complete both sides.

Patient Information	Atlas Body Atlas	as Comfort Atlas Scoliosis Atlas CAD CAM			
Patient Name	Order No Orthotist				
Age Sex	Press Design				
Diagnosis	Brace Design				
Current User? ☐ Yes ☐ No	Axilla Extension	Left R	Right	Curve Type	
X-Ray? ☐ Yes ☐ No	Thoracic Pad		Right	7/1-2	
Date	Lumbar Pad		Right		
Customer	Trochanter Extension		Right		
Orthosis Options			Mate	rials	
To a fitting? Yes No	Abominal Shape		Materia	l	
Add. Spec	Gusset material on window	v? Yes No	Thickne	ess	
	Cut Out Location		Colour/	Transfer	
			Lining		3 6
	Opening: Anterior	Posterior E	Bi Valve		
Straps	Offset Opening: Left				
Lapel	Lordosis: 0 10	<u> </u>			
Measurements					
Only take all measures if ordering made to measures. Otherwise, just fill in bold circs.				36	
Circ. M/L		A/P		A Mid L	ine P
Axilla —	Str	ernal Notch	←	\rightarrow	\Longrightarrow
Nipple Line					
Xyphoid			\leftarrow	>,	\longleftrightarrow
Lower Rib		Xyphoid			
Waist	<u> </u>		· · · ·		
ASIS —		′		/	
Trochanter					

Finished Trimlines

Please indicate trimline required.



Any Other Information

